VINCENT SHEPPARD



ARI DINING TABLE

PRODUCT DATA SHEET















ARI

material volcanic mineral plaster

edge slanted edge glides felt glides

COLOURS



lunar white mineral

DIMENSIONS

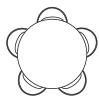
+	\sim	n
٠.	v	۲

dia 130 cm round shape 4 cm with a chamfered edge dia 150 cm round shape 4 cm with a chamfered edge 200 x 120 cm ellipse shape 4 cm with a chamfered edge 200 x 120 cm ellipse shape 4 cm with a chamfered edge 220 x 120 cm ellipse shape 4cm with a chamfered edge 240 x 120 cm ellipse shape 4 cm with a chamfered edge 275 x 120 cm ellipse shape 4 cm with a chamfered edge


base

dia 40 cm dia 50 cm conic ellipse shape 81 x 37 cm ellipse shape 41 x 18 cm


SEATING POSSIBILITIES




DIA 130




DIA 150




ELLIPSE 200 x 120



ELLIPSE 220 x 120



ELLIPSE 240 x 120



ELLIPSE 275 x 120

TABLE VARIANTS

ARI	ITEM CODE	FINISH	PACKAGE DIMENSIO	N (LxBxH) (cm/inch)	CBM (m³/ft³)	WEIGHT (kg/lb)
ROUND DIA 130	TA015N001N001	lunar white mineral	top 150 x 150 x 9,1 base 53 x 53 x 75	top 59 x 59 x 3,6 base 21 x 21 x 29,5	0,314 11,09	105 231,5
ROUND DIA 150	TA016N001N001	lunar white mineral	top 170 x 170 x 9,1 base 63 x 63 x 75	top 67 x 67 x 3,6 base 25 x 25 x 29,5	0,433 15,29	135 297,6
ELLIPSE 200X120	TA017N001N001	lunar white mineral	top 220 x 139 x 9,5 base 94 x 56 x 75	top 87 x 55 x 3,7 base 37 x 22 x 29,5	0,551 19,46	145 319,7
ELLIPSE 200x120	TA020N001N001	lunar white mineral	top 220 x 139 x 9,5 base 57 x 34 x 75	top 87 x 55 x 3,7 base 22 x 13 x 29,5	0,404 14,27	111 244,7
ELLIPSE 220x120	TA021N001N001	lunar white mineral	top 232 x 132 x 5 base 57 x 34 x 75	top 91 x 52 x 2 base 22 x 13 x 29,5	0,417 14,72	113,5 250
ELLIPSE 240X120	TA018N001N001	lunar white mineral	top 252 x 131 x 9,5 base 57 x 34 x 75	top 99 x 52 x 3,6 base 22 x 13 x 29,5	0,298 10,52	145 319,7
ELLIPSE 275X120	TA019N001N001	lunar white mineral	top 296 x 139 x 9,5 base 55 x 32 x 75	top 117 x 55 x 3,7 base 22 x 13 x 29,5	0,321 11,34	160 352,7

TECHNICAL INFORMATION

CONSTRUCTION

Designed with meticulous attention to detail and completely handmade in Belgium, Ari boasts a beautiful finish that showcases the organic nature of its materials while ensuring quality. Each table is a work of art, as several layers of mineral plaster are carefully applied, making every Ari table truly one-of-a-kind.

To enhance its durability and protect against moisture, the Ari is finished with a water-repellent varnish. This practical feature not only maintains the table's pristine appearance but also makes it easy to clean and maintain.

Not only does the Ari Table captivate with its aesthetic appeal, but it also embodies the principles of sustainability and eco-friendliness. Made from lava, naturally colored rocks, sustainable raw materials, and hydrated lime, this table is crafted with environmentally-friendly practices. Additionally, it is CE - EN 13813 compliant, ensuring its quality and safety.

MAINTENANCE AND CARE

MINERAL PLASTER

Regular cleaning with a soft non-abrasive sponge or cloth and mild solution of water and natural soap will do the trick!

We highly recommend cleaning the table as soon as possible after spilling any fluids. This prevents the stains from penetrating and unnecessarily damaging the material.

Please do not use aggressive cleaning products such as Cilit bang, Antikal, vinegar and/or bleach. Do not use cleaning products with acids or lemon either.

We recommend feeding the surface on a regular basis. This can be done, for example, with: Marseille soaps, Triple effect spray or Antistain W from Akemi. These nourish the surface and ensure that you can continue to enjoy your table.

Please do not sand varnished furniture, as this will damage the protective layer and will thus affect the water and dirt resistance of your furniture.

Furthermore, there are a few things to keep in mind:

- Do not place candles directly on the tables, always use a holder or tray.
- Do not put hot pots and pans in direct contact with the surface, always use a coaster.
- Be careful with hard and sharp objects, never cut directly on the table.

The table legs are finished with a rubber or cork sole. The table should always be placed on a dry and grease-free surface. If in doubt, contact your flooring specialist. When cleaning your floor, make sure that no water and/or soap residue remains under the leg. This will prevent marks on your floor.

The Ari table is only suitable for indoor use and can under no circumstances be used outdoors.