
VINCENT SHEPPARD




FRIDA COLLECTION


PRODUCT DATA SHEET
















FRIDA


frame teak

frame finish untreated teak / brushed black stained

ropepolypropylene roperope colouranthracite / onyx blackglideswhite nylon / black nylon



ROPE COLOURS



DIMENSIONS

 l x d x h seat height
 seat depth

 dining chair
 $61 \times 60 \times 86 \text{ cm}$ 45 cm 45 cm

 lounge chair
 $91 \times 81 \times 80 \text{ cm}$ 39 cm 46 cm

CUSHION

foam 2 cm polyether foam

removable dining chair non-removable lounge chair

fabrics see fabric data sheet for more info

PROTECTIVE COVERS

We recommend using protective covers only on dry teak furniture.

dining chair PC001 lounge chair PC008

CERTIFICATION

EN 161392013AC 2013

seat strength test non-domestic

FRIDA VARIANTS

FRIDA	ITEM CODE	FINISH	PACKAGE DIMENSION (cm/inch)		CBM (m³/ft³)		WEIGHT (kg/lb)	
dc untreated teak	GD250W002S026	anthracite rope	89 x 66 x 64	35 x 26 x 25	0,38	13.42	8,9	19.62
dc untreated teak	GD250W002S045	dune white rope	89 x 66 x 64	35 x 26 x 25	0,38	13.42	8,9	19.62
dc untreated teak	GD250W002S050	dark green rope	89 x 66 x 64	35 x 26 x 25	0,38	13.42	8,9	19.62
lc brushed teak black	GC250W006S034	onyx black rope	83 x 93 x 83	33.5 x 25.2 x 24.5	0,64	20	12,26	27.03
lc untreated teak	GC250W002S026	anthracite rope	83 x 93 x 83	33.5 x 25.2 x 24.5	0,64	20	12,26	27.03
lc untreated teak	GC250W002S045	dune white rope	83 x 93 x 83	33.5 × 25.2 × 24.5	0,64	20	12,26	27.03
lc untreated teak	GC250W002S050	dark green rope	83 x 93 x 83	33.5 x 25.2 x 24.5	0,64	20	12,26	27.03

MAINTENANCE AND CARE

TEAK

Daily care

Use a moist towel or sponge with a mild solution of water and natural, non-aggressive soap.

Stubborn stains

If your furniture is stained, consider one of the following options:

Grease spots have appeared on the furniture

This is a natural feature of the wood and grease spots should gradually disappear after being exposed to sunlight. However, should you wish to remove these blemishes, we recommend using a degreasing agent and gentle scrubbing with a brush. Rinse off with clean water.

- The furniture has developed mildew spots or black blemishes
 This is usually the result of rainwater or sometimes sap dripping
 from the leaves of trees onto the wood leaving dark marks and
 spots. Ideally, we recommend the furniture is not placed under
 trees. However, these marks can be removed by lightly sanding
 with fine sandpaper.
- You spilled wine or something else leaving persistent stains
 For wine and other stains, we recommend using a weak solution
 of bleach and water combined with a dishwashing agent to wipe
 the area clean.

POLYPROPYLENE ROPE

Another material used for our all-weather furniture, is rope. Our rope is made of polypropylene fibres or acrylic. Just like our other synthetic materials, the rope is designed to withstand any weather condition and can be left outside all year long.

For maintaining your rope furniture, we recommend using the fabric and upholstery protector to give optimal stain resistance.

To clean spots on the rope, we suggest applying a mist of soapy water with a spray bottle and then work the solution into the rope with a soft cloth by patting or rubbing lightly. Rinse the solution thoroughly and then blot excess moisture from the rope using a soft cloth and allow air-drying.

Never use a high-pressure hose on acrylic rope.